

Watch Your Power Quality

www.watchyourpower.org

Summary Analysis - January 2016

Electricity Supply Monitoring Initiative (ESMI) is a program being implemented by Prayas (Energy Group). It aims to improve transparency and provide evidence based feedback about the quality of electricity supply. Under ESMI, specially designed, mobile data enabled monitors are being deployed at each location and supply quality data is published daily at watchyourpower.org. ESMI was selected as a finalist for Google Impact Challenge, India, 2013, given to NGOs using technology for social impact. It was launched in March 2015 and currently covers over 50 districts across India.

This report presents a summary analysis of supply quality data from 138 locations (28 rural and 110 urban) for January 2016. This analysis covers three main parameters of supply quality: i) no supply hours, ii) number of interruptions, and, iii) evening hours of supply. The analysis is carried out for mega cities, other cities and rural areas. See notes at the end for more details and explanation.

In January 2016



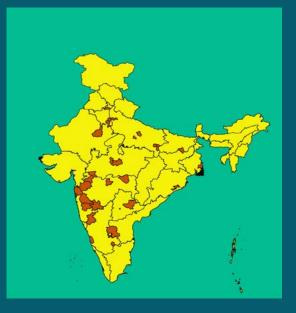
ESMI locations faced more than 4 hours of power outage per week



ESMI locations faced more than 30 power supply interruptions



ESMI Locations faced daily power outage of more than half an hour during evening hours



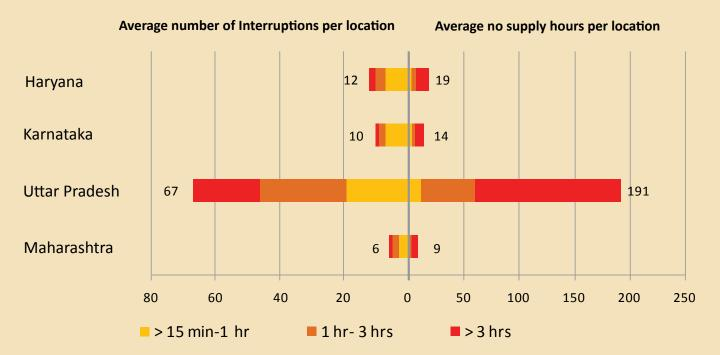
Map showing current ESMI Expanse at district level

Supply Quality in Mega Cities - January 2016

Mega City		Average number of interruptions per location		
	ESMI locations	Short 15 min-1 hour	Long More than 1 hr	Average no supply hours per location
Chandigarh	5	2	0	1
Jaipur	7	2	1	3
Hyderabad	8	3	3	5
Delhi	6	3	3	6
Nagpur	4	2	3	9
Pune	7	4	2	9
Bengaluru	8	14	8	20
Kanpur	7	13	13	32

ID: AVGMC160101

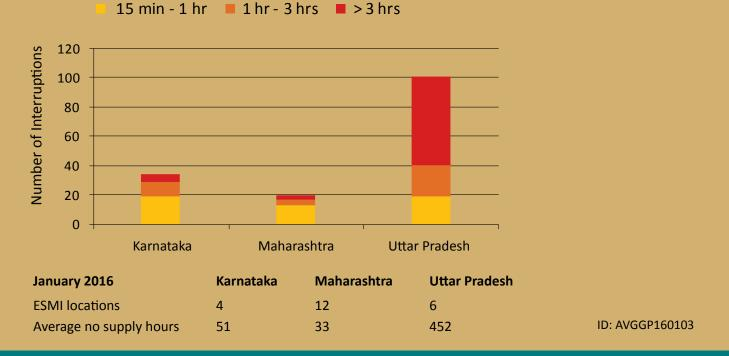
Supply Quality in Other Cities - January 2016



States	Cities covered	ESMI locations
Haryana	2	5
Karnataka	2	6
Uttar Pradesh	4	8
Maharashtra	7	24

ID: AVGOMC160102

Supply Quality in Rural Areas - January 2016



ESMI Locations Receiving Entire Six Hours Of Evening Supply



- Rural areas are those governed by Gram Panchayats (village councils)
- Agricultural locations covered under ESMI are excluded from this analysis
- Analysis, except evening hours of supply, consider interruptions of more than 15 minutes.

Prayas (Energy Group)
www.prayaspune.org/peg